System Requirements

The first step to accessing the online trainings on your computer is to make sure you are using a compatible internet browser, and to make sure it is up-to-date. We recommend using Firefox, although Internet Explorer and Chrome can also be used.

If you are running **Windows**, here is a step-by-step guide on how to install Firefox: <u>https://support.mozilla.org/en-US/kb/how-download-and-install-firefox-windows</u>.

If you have a **Mac**, here is step-by-step guide on how to install Firefox: <u>https://support.mozilla.org/en-US/kb/how-download-and-install-firefox-mac</u>.

The next step is to make sure you have the most up-to-date version of Adobe Reader. You should be using Adobe Reader XI.

How can you tell which version of Adobe Acrobat Reader you have?

- Open Acrobat Reader
- In the menu at the top of the window, click Help,
- Scroll down and click on About Adobe Reader...,
- The screen that follows will have the version listed that you are using.

If you need to update or download Adobe Reader, here are instructions on how to do so:

Windows: <u>http://helpx.adobe.com/acrobat/kb/install-reader-x-</u> windows.html#main_Internet_Explorer__Download_and_install_Adobe_Reader

Mac: http://helpx.adobe.com/acrobat/kb/install-reader-xi-mac-os.html

The next step is to make sure you have the most up-to-date version of the Adobe Flash Player. You should be using the Adobe Flash Player XIV.

Click the following link to download the Adobe Flash Player: <u>http://get.adobe.com/flashplayer/</u>

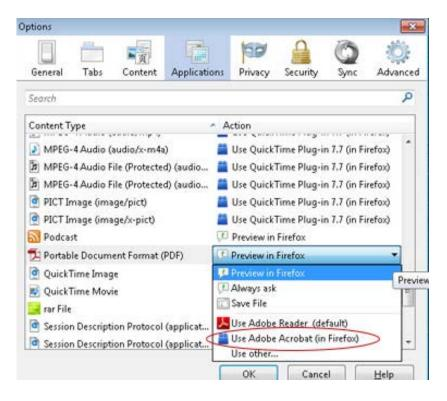
If you're having difficulties, here's an instructional guide on how to download the Adobe Flash Player: <u>http://www.wikihow.com/Install-Adobe-Flash-Player</u>.

Restart your computer so that all the updates can be applied.

Once your computer restarts, open Firefox. From the main menu bar, go to *Tools >> Options*. Next, select *Applications* (see top red circle). Scroll down list of file types until you see *Portable Document Format (PDF) (see second red circle)*.

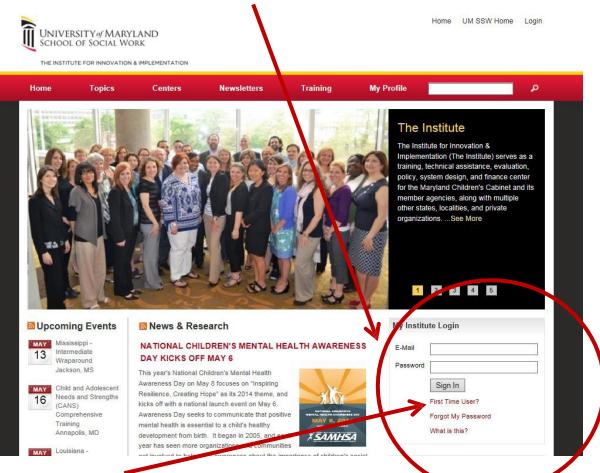
General Tabs Content Applicatio	ns Privacy Security Sync Advanc
Search	ş
Content Type	Action
MPEG-4 Audio (audio/x-m4a)	Use QuickTime Plug-in 7.7 (in Firefox)
MPEG-4 Audio File (Protected) (audio	Use QuickTime Plug-in 7.7 (in Firefox)
MPEG-4 Audio File (Protected) (audio	Use QuickTime Plug-in 7.7 (in Firefox)
PICT Image (image/pict)	🚆 Use QuickTime Plug-in 7.7 (in Firefox)
PICT Image (image/x-pict)	🚆 Use QuickTime Plug-in 7.7 (in Firefox)
S Padeent	U Preview in Firefox
🔁 Portable Document Format (PDF)	🕐 Preview in Firefox 🔹
QuickTime Image	🚆 Ure QuickTime Plug-in 7.7 (in Firefox)
🛃 QuickTime Movie	🚆 Use QuickTime Plug-in 7.7 (in Firefox) 👘
🔜 rar File	🖓 Always ask
Session Description Protocol (applicat	🚆 Use QuickTime Plug-in 7.7 (in Firefox)
Session Description Protocol (applicat	🚆 Use QuickTime Plug-in 7.7 (in Firefox) 📑

Click on *Portable Document Format (PDF)* (see image below). Then click on *Preview in Firefox* (see image below) to open selection menu. Select *Use Adobe Acrobat (in Firefox)*. Next, click *OK* button below to complete the process.



Creating Your Profile

Login is provided on the Institute's Home Page



You can select "First Time user?" in the Login Box on the Home Page and it will take you to this page: work

ION & IMPLEMENTATION

Centers	Newsletters	Training	My Profile	P
My Profile	•			
Select you	r program Select Pr	ogram Category	~	
	Ne	ext		

Here you will select "RCYCP" from the dropdown list of Program Categories, and then click the "Next" button:

Centers	Newsletters	Training	My Profi
My Profile			
Select you	r program Select F	Program Category	•
	Select F Child Welf	Program Category are	
	Developm	nental Disabilities	
	Early Child Education		
		uction/Field Placement	t
	Mental He		
	RCYCP		
	Safe Envir	onment for Every Kid (SEEK)
	Substance	Abuse	
	Wraparou	nd	

You will be asked to provide information in order to complete your profile. Your profile tracks all of your training information, training progress, and is where your certificates are stored. NOTE: Red asterisks indicate required fields. Please complete the information as you would like it to appear on your certificates.

My Profile	
First Name*	
Middle Name	
Last Name*	
Email *	
Confirm Email*	
Address 1*	
Address 2	
City *	
State *	Select State V
Country *	United States
Zip Code *	
Organization *	
Title *	
Alternate Email	
Phone *	- Format:(123 123 1234)
Phone Ext.	
Mobile Phone	- Format (123 123 1234)
Please indicate if	f you are a social worker, psychologist, or counselor: *
Which System/A	gency best represents your work with youth?*
	\sim
Dietary Restrictio	ns
Visual, Audio, Ph	vsical, etc. Accommodations
Add me to e-m	ail list 🗹
Check if you would	d like The Institute for Innovation & Implementation to update you on upcoming events and updates.
Back	Next

Once all the fields have been completed, click "Next."

NOTE: UMB employees should enter their UMID password as this site is integrated with myUMB

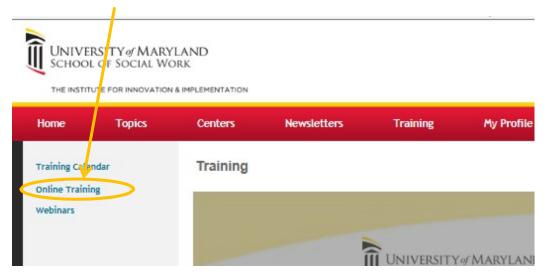
This next page will ask you to create a password for your account. Please note that your username is your email address. Choose a password, type it in twice, and then hit "Next."

Accessing the Online Training Center

On the Home page, hover your cursor over the "Training" tab, then select "Online Training" from the top navigation:



Now select "Online Training" on the left navigation:



Once you arrive at the Online Training Center, select RCYCP.

Welcome to The Institute's Online Training Center! This Online Training Center is designed to be a centralized location for child-serving systems. Current training series includes the Maryland O Training Series, System of Care: A Primer, and a search ble databas center is growing daily creating the most current virtual training opport You will not be able to access trainings until you have completed your successfully logged in, you will have access to the trainings provided Program Categories CHIPRA Oral Health	tore Competencies in Children's Mental Health e of our previously recorded webinars. The trainin unities. registration and logged in as a user. Once you a
child-serving systems. Current training series includes the Maryland O Training Series, System of Care: A Primer, and a search ble databas center is growing daily creating the most current virtual training opport You will not be able to access trainings until you have completed your successfully logged in, you will have access to the trainings provided Program Categories	tore Competencies in Children's Mental Health e of our previously recorded webinars. The trainin unities. registration and logged in as a user. Once you a
Training Series, System of Care: A Primer, and a search ble databas center is growing daily creating the most current virtual training opport You will not be able to access trainings until you have completed your successfully logged in, you will have access to the trainings provided Program Categories	e of our previously recorded webinars. The trainin unities. registration and logged in as a user. Once you a
center is growing daily creating the most current virtual training opport You will not be able to access trainings until you have completed your successfully logged in, you will have access to the trainings provided Program Categories	unities. registration and logged in as a user. Once you a
You will not be able to access trainings until you have completed your successfully logged in, you will have access to the trainings provided Program Categories	registration and logged in as a user. Once you a
successfully logged in, you will have access to the trainings provided Program Categories	· · · · · · · · · · · · · · · · · · ·
successfully logged in, you will have access to the trainings provided Program Categories	· · · · · · · · · · · · · · · · · · ·
CHIPRA Oral Health	
CHIPRA Oral Health	
Core Competencies	
Early Childhood	
Early Childhood	
Field Instruction (Tield Flagoment	
RCYCP	
Safe Environment for Every Kid (SEEK)	

1

Then select a training module to complete:

Modules
Module 1: Overview of the Residential Child and Youth Care Practitioner
Module 2: Child and Adolescent Growth and Development
Module 3: Communication
Module 4: Life Skills Development
Module 5: Legal and Ethical Issues in Residential Care
Module 6: Standards of Health and Safety
Module 7: Trauma & Trauma Informed Care

Before beginning the training, you will need to complete the Pre-Test. After you have answered all questions for the Pre-Test, make sure to hit the submit button.



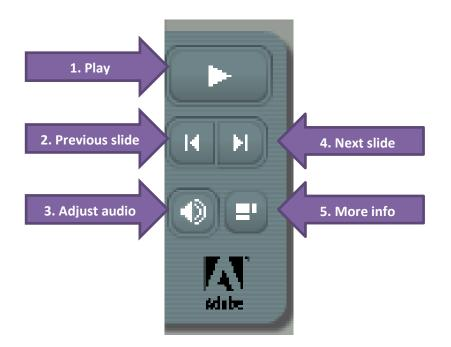
Once the Pre-Test is completed, be sure to download all of the training materials.



You are now ready to start the training. Click "Begin Training."



Controls



- 1. Play click to play the presentation.
- 2. Previous slide click to return to the previous slide.
- 3. Adjust audio click to adjust the audio.
- 4. Next slide click to advance to the next slide.
- 5. More info click to access the slide layout and notes about the training.

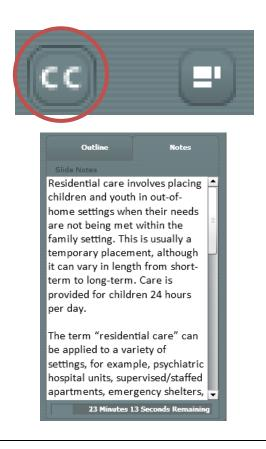
When you click on the "More info" button, your screen will expand to the right. The Outline section lists each slide in the module and its duration. If you click on the Notes tab, you will be able to access the transcription of the module. To close the outline of the presentation, click the rectangular icon again to go back to full screen.

cc		
Outline	Notes	
Slide Title	Duration	
▶ Slide 1	00:05	
Introduction	01:25	
Residential Child and	00:14	
Module 1 Objectives	00:51	
Continuum of Care	00:50	
What is Residential Ca	01:13	
> Types of Residential	00:14	
> Types of Residential	00:05	
Video Examples	00:13	
History of Residential	02:14	
Residential Care in th	00:50	
Residential Care in th	01:48 🔻	

24 Minutes 59 Seconds Remaining

Closed Captioning

In order to access closed captioning, click on the **CC** icon at the bottom of the slide. Please make sure you are viewing the presentation in the outline mode. If you are viewing the module using full screen, you will not be able to access closed captioning.



Advancing to the Next Section within a Module

When you complete a section, scroll down in the page, and on the left side of your screen, click the hyperlink for the next section you'd like to complete. The next section will load. Click the "Play" button to start the next section.

oper	h the next section.	
oper	Manager of Daily Tasks	
	Developer of Structure	
	► Advocate	
	Engagement of Child as	
	Implementation of Ther	
	Skills for the RCYCP	
	▶ Life as an RCYCP	
	Section Complete	
		s Remain
	9 Skide 27 / 27 Stopped 00:13 / 00:13 € CC ■	s Remain
	51ide 27 / 27 Stopped 00:13 / 00:13	s Remain
» Click here to access the ne	ext section of RCYCP Module 1: Overview of the Residential Child and Youth Care Practitioner, Beta Testing.	s Remain
» Click here to access the ne Training Modules	ext section of RCYCP Module 1: Overview of the Residential Child and Youth Care Practitioner, Beta Testing. Additional Material Part 1 - Handout	s Remain
 Click here to access the ne Training Modules Part 1 	ext section of RCYCP Module 1: Overview of the Residential Child and Youth Care Practitioner, Beta Testing. Additional Material Part 1 - Handout	s Remain
 Click here to access the ne Training Modules Part 1 	ext section of RCYCP Module 1: Overview of the Residential Child and Youth Care Practitioner, Beta Testing. Additional Material Part 1 - Handout	s Remain

Post Test

After completing the last section of the module, please take the Post Test to complete the online training. Please make sure to answer all of the questions, and hit the submit button.



Once you complete the Post Test, click the Evaluation link to complete an evaluation of the training. You will then be able to access your certificate of completion/CEUs.

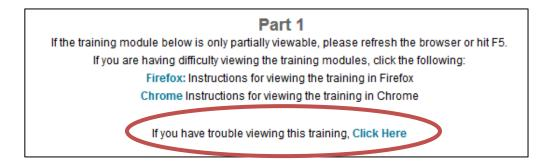


Important Notes:

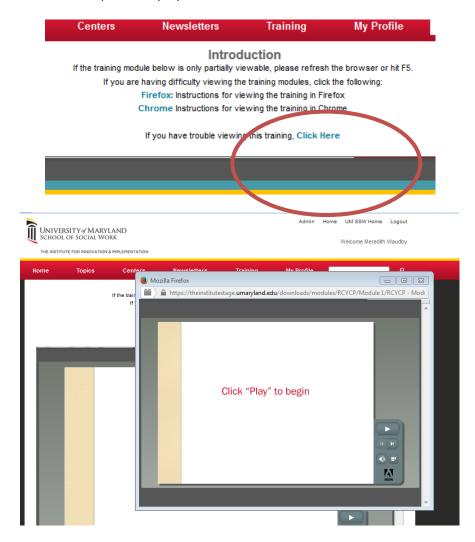
Please be aware that after 15 minutes of inactivity, you will be automatically logged out of the system. You cannot complete the training if you are not logged into your Institute profile. If you get logged out of the system, you will be prompted to enter your log in information again. Once logged in, you can navigate to the page where you left off, and continue the training.

During the training, you will be asked to click on links to watch videos. Those links will open a new browser on your machine. When you are finished with the video, you can close that window, but be careful not to close the window with the online training.

If you have any difficulties while completing the training, toward the top of the screen, click the link that says "If you have trouble viewing this training, Click Here." This will open the training in a new window, and should resolve any issues you are having.



When you click this link it will expand the player into another window:



You can expand this window to fill your screen by selecting:

PLEMENTATION					
Centere	Nowelattare	Training	My Drofile	0	
the train	zilla Firefox https://theinstitute	estage. umaryland.ed	u /downloads/mod	dules/RCYCP/Module 1/RC YCP - Mydu	
If :					
_					
		Oliale "Diace"	the lange of the		

During the training if you view a video, or follow a link, this training windo will display that video, etc. Please be sure to not close this window, as it will reset the player and you will be prompted to start the section from the beginning and be forced to navigate through to the section where you left off.

Should you need any technical assistance, please feel free to call 410-706-8300.