

MDPCP Annual Report At-a-Glance

Year 1 - 2019

Annual Report Snapshot Year 1- 2019

During its first year, the <u>MDPCP</u> had **three** objectives:

- **1.** Infrastructure development
- **2.** Care transformation
- **3.** Quality and utilization improvement

This MDPCP Annual Report Snapshot summarizes the MDPCP's accomplishments for each objective during its first year.



Infrastructure Development

Building a strong, effective primary care delivery system to identify and respond to medical, behavioral, and social needs while contributing to controlling the growth of Maryland's Medicare part A and B costs.



MDPCP created a robust network of dedicated primary care practices eager to transform care to better serve their patients. 380 practices supported by CTOs, Practice Coaches, and a learning system



MDPCP developed a broad set of partners, including:

- **CRISP** suite of analytical reports
- **The Hilltop Institute at UMBC** model predicting avoidable bospital events

hospital events

- Mosaic Group processes to address substance use
- **Electronic Medical Record optimization vendor** enhancing practices' use of clinical data

• **Community-based organizations** – linking practices and community partners to address social needs

Infrastructure Development

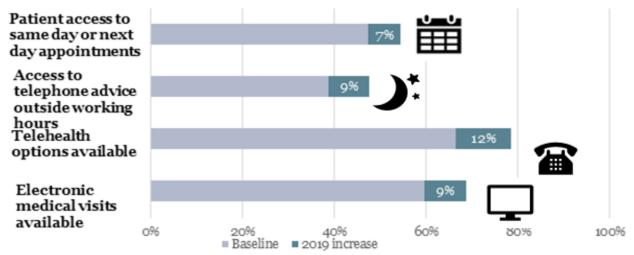
"We have to go upstream to really identify the root cause of why our clients struggle to stay healthy. MDPCP recognizes the importance of focusing on the holistic patient and the CRISP referral system is very helpful."

- Care Coordinator at MDPCP practice

Care Transformation

Improving population health through continuous, relationship-based primary care that proactively addresses both medical and behavioral health needs, as well as social determinants of health and provides continuity of care.

MDPCP practices increased patient access to services during 2019.



Increase in Patient Access to Primary Care Providers during 2019

Care Transformation



The percentage of patients in longitudinal care management increased by 39%– *from 7.2% to 10.0%.*



Nearly all practices (95%) integrated behavioral health services by the end of quarter 4.



117 practices have implemented Screening, Brief Intervention, and Referral to Treatment (SBIRT) for opioid use – *the largest roll-out of this program nationally to date*.

Infrastructure Development

"Why did this program not exist much sooner? It gives me peace of mind that someone cares enough to proactively call me to see how I am doing. My care manager is always patient and nice. I really appreciate that."

- Patient at an MDPCP practice

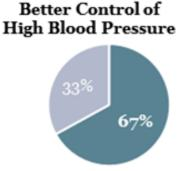
Quality and Utilization Improvement

Establishing data tools and quality improvement processes that allow practices to monitor performance

The majority of MDPCP practices had outcomes above median primary care practices on key clinical quality outcomes.

Clinical Quality Outcomes:

Percentage above the 50th percentile in national Merit-Based Incentive Payment System (MIPS) Reporting.



Better Control of A1C



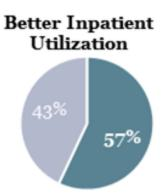
Quality and Utilization Improvement

Establishing data tools and quality improvement processes that allow practices to monitor performance

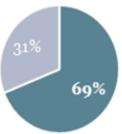
The majority of MDPCP practices had outcomes above median primary care practices on key utilization outcomes.

Utilization Outcomes:

Percentage above the 50th percentile in all practices with Maryland Medicare FFS beneficiaries.



Better Emergency Care Department Utilization



Links and Resources

Find below the links to the report, including:

- MDPCP Year 1 Annual Report
- MDPCP Year 1 Executive Summary
- MDPCP Year 1 Visual Summary

More information about MDPCP can be found <u>here</u>.

You can reach us with any questions at <u>MarylandModel@cms.hhs.gov</u>.

