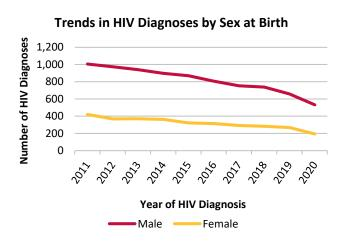


HIV IN MARYLAND, 2020

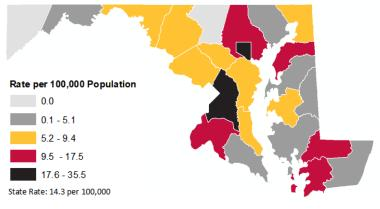
New HIV Diagnoses in Maryland

In 2020, there were 724 reported HIV diagnoses.

- In 2020, Baltimore City and Prince George's County had the highest rates (per 100,000) of new HIV diagnoses.
- Of the 724 reported HIV diagnoses in 2020, 72% were NH-Black, 12% were NH-White, 12% were Hispanic, and 4% were NH-Other.



HIV Diagnoses, Rates by Jurisdiction, 2020

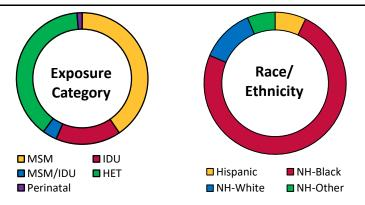


- It is estimated that an additional 10.1% of people living with HIV in Maryland remain undiagnosed, as of 2019.
- Of the 724 HIV diagnoses in 2020, 32% were among adults ages 20-29 years old, 26% were among those ages 30-39, and 17% were among those ages 40-49.

Characteristics of Marylanders Living with HIV

At the end of 2020, there were 31,676 people living with diagnosed HIV in Maryland.

- Rates (per 100,000) were twice as high in males (855.4) compared to females (405.6).
- Rates among people living with diagnosed HIV were 3 to 10 times higher among NH-Black people (1,537.6) compared to Hispanic people (457.2) and NH-White people (148.2). 74% of living Maryland diagnoses were NH-Black.



NH: Non-Hispanic HET: Heterosexual Contact IDU: Injection Drug Use MSM: Male-to-male Sexual Contact	
Center for HIV Surveillance, Epidemiology and Evaluation Prevention and Health Promotion Administration Maryland Department of Health http://phpa.health.maryland.gov/OIDEOR/CHSE	Multiple imputation was used to estimate and adjust for missing exposure category. Data represents adults and adolescents (ages 13+) only. Data source: Maryland Enhanced HIV/AIDS Reporting System (eHARS). Data for 2020 should be interpreted with caution due to the impact of the COVID-19 pandemic on access to HIV testing and care-related services.