#### Unintentional Drug- and Alcohol-Related Intoxication Deaths\* in Maryland

#### Preliminary data update through 1st quarter 2020

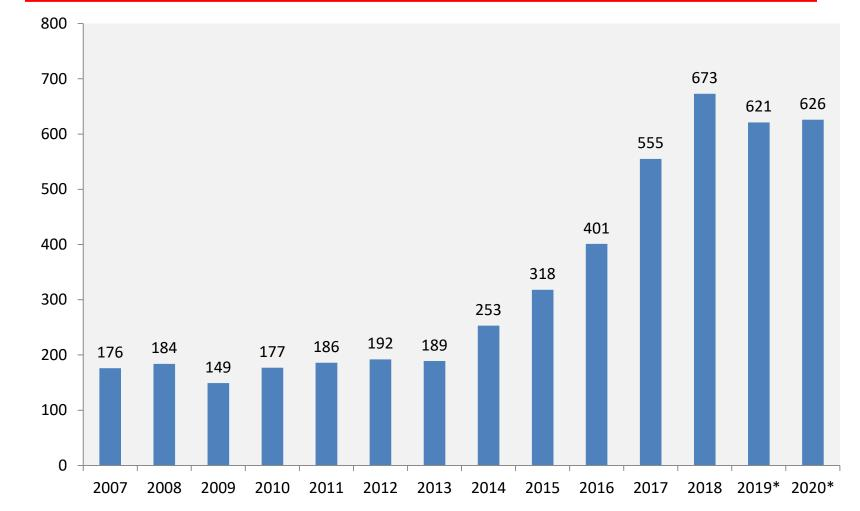
This report contains counts of unintentional drug- and alcohol-related intoxication deaths\* occurring in Maryland through the 1st quarter of 2020, the most recent period for which preliminary data are available. Counts are also shown for the same period of 2007-2019 to allow for review of trends over time. Counts for 2019 and 2020 are not complete and are subject to change.

Since an intoxication death may involve more than one substance, counts of deaths related to specific substances do not sum to the total number of deaths.

\*Deaths resulting from recent ingestion or exposure to alcohol or other types of drugs, including heroin, prescription opioids, prescribed and illicit forms of fentanyl (including carfentanil), cocaine, benzodiazepines, phencyclidine (PCP), methamphetamines and other prescribed and unprescribed drugs.

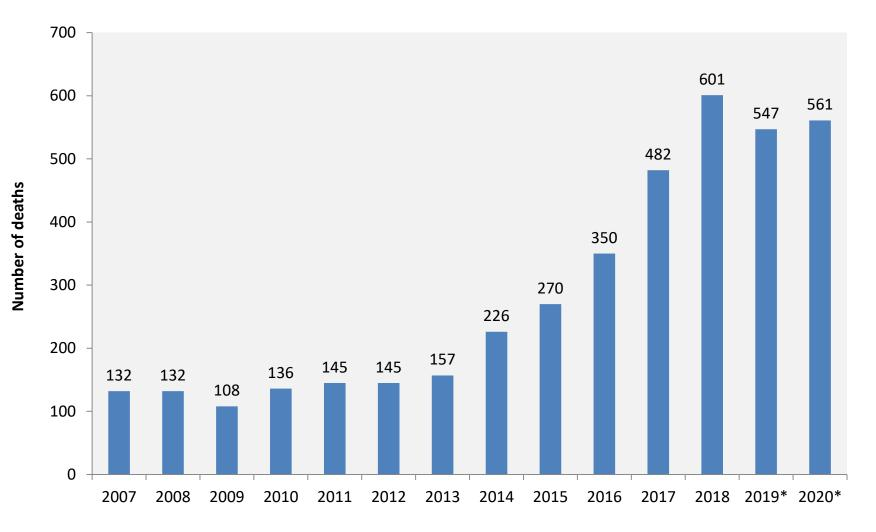


# Figure 1. <u>Total Number</u> of Unintentional Intoxication Deaths Occurring in Maryland from January-March of Each Year.\*

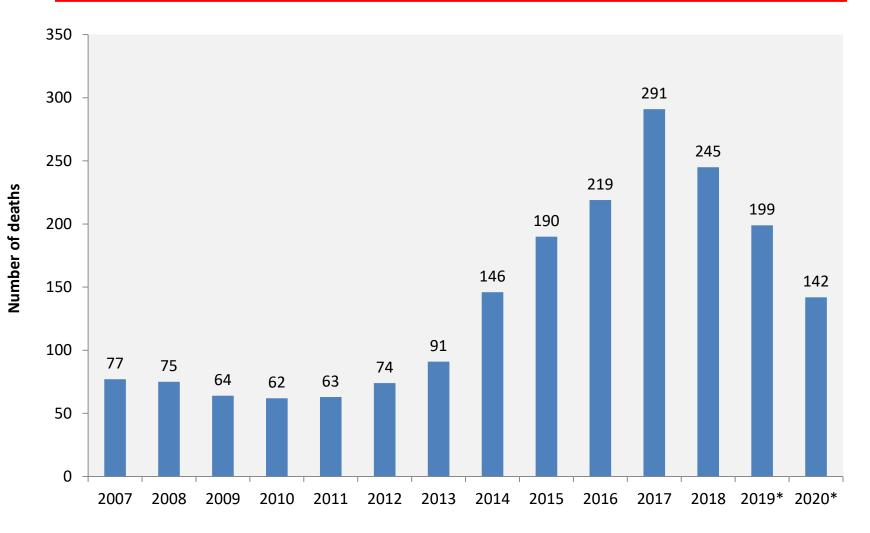


Number of deaths

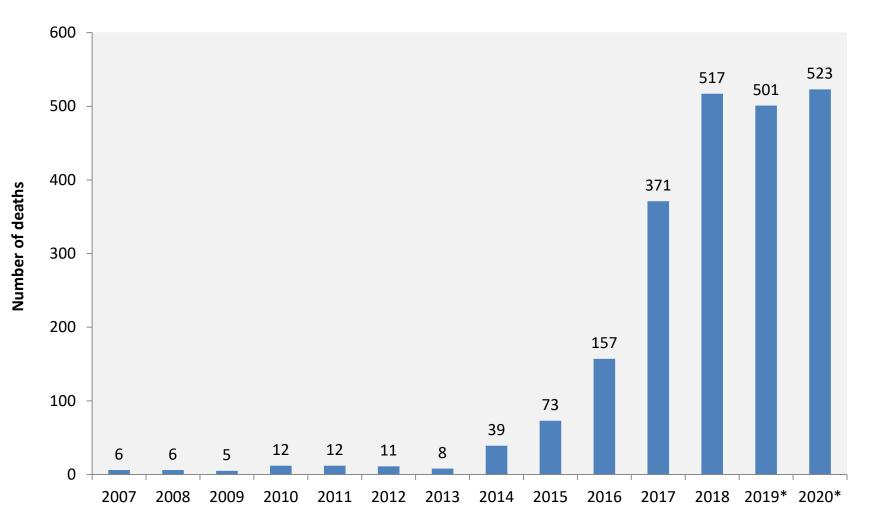
# Figure 2. Number of <u>Opioid-Related</u> Deaths Occurring in Maryland from January through March of Each Year.\*



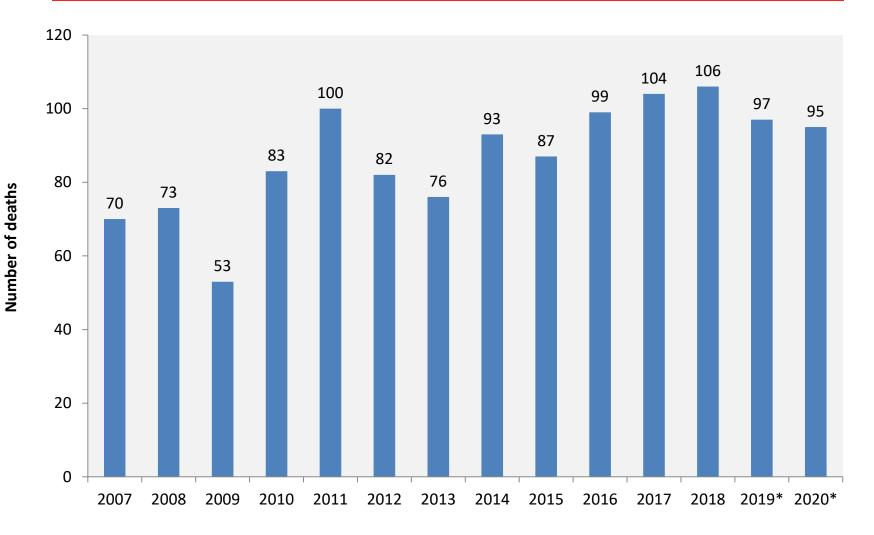
# Figure 3. Number of <u>Heroin-Related</u> Deaths Occurring in Maryland from January through March of Each Year.\*



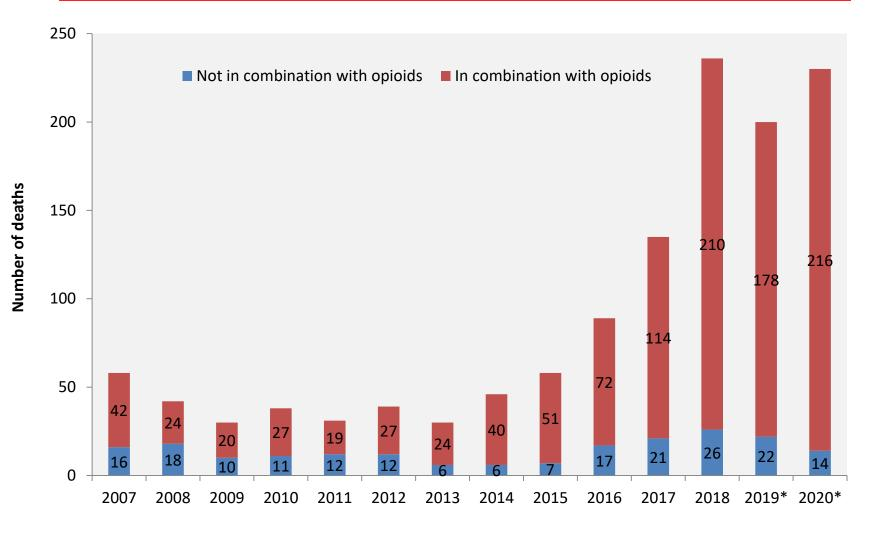
#### Figure 4. Number of <u>Fentanyl-Related</u> Deaths Occurring in Maryland from January through March of Each Year.\*



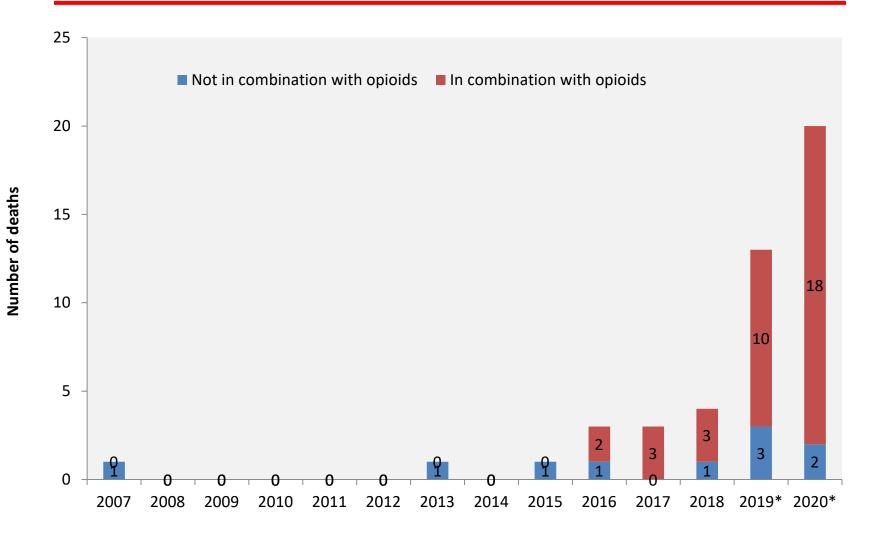
#### Figure 5. Number of <u>Prescription Opioid-Related</u> Deaths Occurring in Maryland from January through March of Each Year.\*



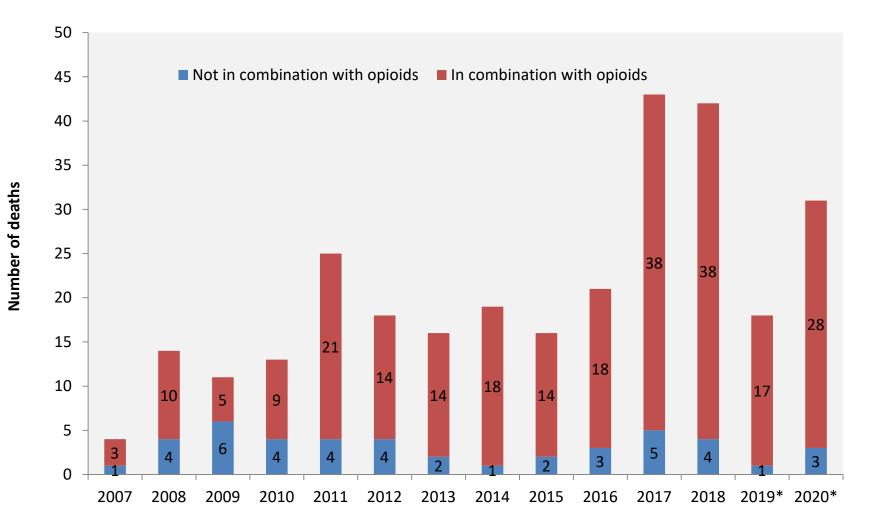
# Figure 6. Number of <u>Cocaine-Related</u> Deaths Occurring in Maryland from January through March of Each Year.\*



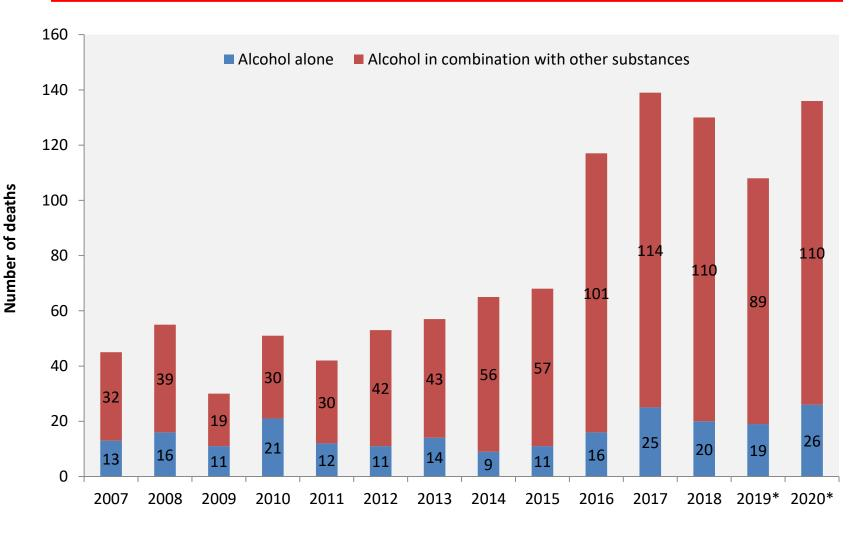
#### Figure 7. Number of <u>Methamphetamine-Related</u> Deaths Occurring in Maryland from January through March of Each Year.\*



#### Figure 8. Number of <u>Benzodiazepine-Related</u> Deaths Occurring in Maryland from January through March of Each Year.\*



# Figure 9. Number of <u>Alcohol-Related</u> Deaths Occurring in Maryland from January through March of Each Year.\*



| Jurisdiction     | Drug & Alcohol In | ntoxication Deaths | 2020 vs 2019       |
|------------------|-------------------|--------------------|--------------------|
|                  | Jan Mar. 2020     | Jan Mar. 2019      | <b>#DIFFERENCE</b> |
| Maryland Total   | 626               | 621                |                    |
| Allegany         | 13                | 8                  |                    |
| Anne Arundel     | 60                | 55                 |                    |
| Baltimore City   | 224               | 264                | -4                 |
| Baltimore County | 86                | 82                 |                    |
| Calvert          | 4                 | 11                 |                    |
| Caroline         | 4                 | 5                  | 5                  |
| Carroll          | 8                 | 14                 |                    |
| Cecil            | 21                | 14                 |                    |
| Charles          | 11                | 3                  | :                  |
| Dorchester       | 6                 | 1                  |                    |
| Frederick        | 14                | 21                 |                    |
| Garrett          | 3                 | 1                  | 6                  |
| Harford          | 20                | 21                 | -22                |
| Howard           | 12                | 10                 | 5                  |
| Kent             | 1                 | 3                  | -22                |
| Montgomery       | 35                | 27                 |                    |
| Prince George's  | 45                | 23                 | 22                 |
| Queen Anne's     | 2                 | 4                  | د<br>ب             |
| Somerset         | 4                 | 1                  |                    |
| St. Mary's       | 4                 | 4                  |                    |
| Talbot           | 3                 | 3                  |                    |
| Washington       | 30                | 27                 |                    |
| Wicomico         | 10                | 10                 |                    |
| Worcester        | 6                 | 9                  | -                  |

· · · • · · 1.2 · . . . . . . . .

<sup>1</sup>Includes deaths that were the result of recent ingestion or exposure to alcohol or another type of drug, including heroin, cocaine, prescription opioids, benzodiazepines, and other prescribed and unprescribed drugs.

<sup>2</sup>Includes only deaths for which the manner of death was classified as accidental or undetermined.

| Occurrence, Marylar | nd, January March, 20 | 20 <sup>3</sup> and 2019. |                     |
|---------------------|-----------------------|---------------------------|---------------------|
| Jurisdiction        | Opioid Intoxi         | cation Deaths             | 2020 vs 2019        |
|                     | Jan Mar. 2020         | Jan Mar. 2019             | <b># DIFFERENCE</b> |
| Maryland Total      | 561                   | 547                       | 14                  |
| Allegany            | 13                    | 7                         | (                   |
| Anne Arundel        | 52                    | 49                        | .3                  |
| Baltimore City      | 205                   | 239                       | -34                 |
| Baltimore County    | 80                    | 76                        | 4                   |
| Calvert             | 4                     | 8                         | -4                  |
| Caroline            | 4                     | 5                         | -1                  |
| Carroll             | 8                     | 14                        | -6                  |
| Cecil               | 20                    | 11                        | 9                   |
| Charles             | 6                     | 3                         | 3                   |
| Dorchester          | 6                     | 1                         | 5                   |
| Frederick           | 13                    | 20                        | -7                  |
| Garrett             | 2                     | 0                         | 2                   |
| Harford             | 19                    | 19                        | 0                   |
| Howard              | 12                    | 8                         | 4                   |
| Kent                | 1                     | 3                         | -2                  |
| Montgomery          | 26                    | 19                        | 7                   |
| Prince George's     | 37                    | 14                        | 23                  |
| Queen Anne's        | 1                     | 4                         | -3                  |
| Somerset            | 3                     | 1                         | 2                   |
| St. Mary's          | 4                     | 4                         | 0                   |
| Talbot              | 3                     | 3                         | 0                   |
| Washington          | 30                    | 24                        | 6                   |
| Wicomico            | 7                     | 8                         | -1                  |
| Worcester           | 5                     | 7                         | -2                  |

<sup>1</sup>Includes deaths that were the result of recent ingestion or exposure to any opioid, prescribed or illicit.

<sup>2</sup>Includes only deaths for which the manner of death was classified as accidental or undetermined.

| Occurrence, Marylan | d, January March, 20 | )20 <sup>3</sup> and 2019. |                     |
|---------------------|----------------------|----------------------------|---------------------|
| Jurisdiction        | Heroin Intoxi        | cation Deaths              | 2020 vs 2019        |
|                     | Jan Mar. 2020        | Jan Mar. 2019              | <b># DIFFERENCE</b> |
| Maryland Total      | 142                  | 199                        | -57                 |
| Allegany            | 5                    | 1                          | 4                   |
| Anne Arundel        | 9                    | 12                         | -3                  |
| Baltimore City      | 53                   | 89                         | -36                 |
| Baltimore County    | 19                   | 35                         | -16                 |
| Calvert             | 0                    | 5                          | -5                  |
| Caroline            | 2                    | 2                          | 0                   |
| Carroll             | 0                    | 4                          | -4                  |
| Cecil               | 6                    | 3                          | 3                   |
| Charles             | 3                    | 2                          | 1                   |
| Dorchester          | 2                    | 0                          | 2                   |
| Frederick           | 3                    | 8                          | -5                  |
| Garrett             | 1                    | 0                          | 1                   |
| Harford             | 2                    | 7                          | -5                  |
| Howard              | 4                    | 2                          | 2                   |
| Kent                | 1                    | 0                          | 1                   |
| Montgomery          | 8                    | 9                          | -1                  |
| Prince George's     | 13                   | 7                          | 6                   |
| Queen Anne's        | 1                    | 1                          | 0                   |
| Somerset            | 0                    | 1                          | -1                  |
| St. Mary's          | 2                    | 1                          | 1                   |
| Talbot              | 0                    | 0                          | 0                   |
| Washington          | 5                    | 6                          | -1                  |
| Wicomico            | 3                    | 2                          | 1                   |
| Worcester           | 0                    | 2                          | -2                  |

<sup>1</sup>Includes deaths that were the result of recent ingestion or exposure to heroin.

<sup>2</sup>Includes only deaths for which the manner of death was classified as accidental or undetermined.

| Occurrence, Maryian | d, January March, 20 | 20 anu 2019.   |                     |
|---------------------|----------------------|----------------|---------------------|
| Jurisdiction        | Fentanyl Intox       | ication Deaths | 2020 vs 2019        |
|                     | Jan Mar. 2020        | Jan Mar. 2019  | <b># DIFFERENCE</b> |
| Maryland Total      | 523                  | 501            | 22                  |
| Allegany            | 12                   | 6              | 6                   |
| Anne Arundel        | 47                   | 43             | 4                   |
| Baltimore City      | 203                  | 229            | -26                 |
| Baltimore County    | 74                   | 65             | 9                   |
| Calvert             | 2                    | 8              | -6                  |
| Caroline            | 3                    | 4              | -1                  |
| Carroll             | 8                    | 13             | -5                  |
| Cecil               | 19                   | 10             | 9                   |
| Charles             | 3                    | 3              | 0                   |
| Dorchester          | 6                    | 1              | 5                   |
| Frederick           | 12                   | 19             | -7                  |
| Garrett             | 2                    | 0              | 2                   |
| Harford             | 17                   | 16             | 1                   |
| Howard              | 8                    | 6              | 2                   |
| Kent                | 1                    | 3              | -2                  |
| Montgomery          | 24                   | 17             | 2                   |
| Prince George's     | 37                   | 14             | 23                  |
| Queen Anne's        | 1                    | 3              | -2                  |
| Somerset            | 2                    | 1              | Ĩ                   |
| St. Mary's          | 3                    | 3              | 0                   |
| Talbot              | 2                    | 2              | 0                   |
| Washington          | 26                   | 21             | 5                   |
| Wicomico            | 7                    | 7              | (                   |
| Worcester           | 4                    | 7              | -3                  |

<sup>1</sup>Includes deaths that were the result of recent ingestion or exposure to fentanyl.

<sup>2</sup>Includes only deaths for which the manner of death was classified as accidental or undetermined.

| Jurisdiction     |      | Drug & Alcohol Intoxication Deaths |      |      |      |      |      |       |       |       |       |       |       |          |  |
|------------------|------|------------------------------------|------|------|------|------|------|-------|-------|-------|-------|-------|-------|----------|--|
|                  | 2007 | 2008                               | 2009 | 2010 | 2011 | 2012 | 2013 | 2014  | 2015  | 2016  | 2017  | 2018  | 2019  | 2020 YTD |  |
| Maryland Total   | 815  | 694                                | 731  | 649  | 671  | 799  | 858  | 1,041 | 1,259 | 2,089 | 2,282 | 2,406 | 2,384 | 626      |  |
| Allegany         | 14   | 9                                  | 9    | 15   | 12   | 14   | 15   | 12    | 22    | 59    | 38    | 39    | 28    | 13       |  |
| Anne Arundel     | 71   | 70                                 | 63   | 56   | 79   | 83   | 78   | 101   | 112   | 195   | 214   | 241   | 208   | 60       |  |
| Baltimore City   | 287  | 184                                | 239  | 172  | 167  | 225  | 246  | 305   | 393   | 694   | 761   | 888   | 917   | 224      |  |
| Baltimore County | 131  | 118                                | 106  | 115  | 107  | 119  | 144  | 170   | 220   | 336   | 367   | 388   | 350   | 86       |  |
| Calvert          | 14   | 9                                  | 14   | 6    | 12   | 12   | 6    | 17    | 20    | 28    | 32    | 28    | 31    | 4        |  |
| Caroline         | 1    | 4                                  | 2    | 2    | 11   | 4    | 2    | 7     | 3     | 10    | 11    | 7     | 12    | 4        |  |
| Carroll          | 14   | 17                                 | 22   | 15   | 8    | 29   | 24   | 38    | 40    | 47    | 55    | 72    | 56    | 8        |  |
| Cecil            | 25   | 10                                 | 24   | 24   | 28   | 25   | 26   | 29    | 32    | 30    | 59    | 59    | 62    | 21       |  |
| Charles          | 13   | 16                                 | 11   | 13   | 11   | 13   | 9    | 21    | 22    | 45    | 37    | 27    | 31    | 11       |  |
| Dorchester       | 4    | 5                                  | 2    | 6    | 2    | 5    | 5    | 0     | 1     | 6     | 12    | 7     | 11    | 6        |  |
| Frederick        | 23   | 15                                 | 23   | 20   | 30   | 26   | 37   | 42    | 40    | 88    | 78    | 78    | 64    | 14       |  |
| Garrett          | 1    | 3                                  | 3    | 3    | 2    | 0    | 6    | 2     | 5     | 1     | 8     | 3     | 9     | 3        |  |
| Harford          | 31   | 35                                 | 33   | 43   | 38   | 39   | 36   | 43    | 50    | 84    | 101   | 101   | 88    | 20       |  |
| Howard           | 16   | 19                                 | 16   | 10   | 21   | 24   | 29   | 21    | 26    | 46    | 51    | 41    | 37    | 12       |  |
| Kent             | 3    | 4                                  | 2    | 5    | 2    | 0    | 4    | 6     | 3     | 6     | 5     | 2     | 10    | 1        |  |
| Montgomery       | 56   | 46                                 | 44   | 38   | 44   | 48   | 52   | 65    | 70    | 102   | 116   | 89    | 106   | 35       |  |
| Prince George's  | 53   | 58                                 | 59   | 43   | 42   | 56   | 59   | 63    | 70    | 129   | 167   | 127   | 146   | 45       |  |
| Queen Anne's     | 4    | 5                                  | 4    | 4    | 5    | 2    | 8    | 10    | 4     | 8     | 8     | 17    | 13    | 2        |  |
| Somerset         | 6    | 3                                  | 4    | 1    | 3    | 3    | 4    | 3     | 6     | 8     | 4     | 8     | 10    | 4        |  |
| St. Mary's       | 6    | 11                                 | 9    | 12   | 8    | 12   | 10   | 9     | 17    | 15    | 34    | 31    | 33    | 4        |  |
| Talbot           | 5    | 4                                  | 3    | 3    | 1    | 5    | 7    | 4     | 5     | 10    | 11    | 10    | 14    | 3        |  |
| Washington       | 16   | 26                                 | 18   | 20   | 21   | 27   | 28   | 40    | 64    | 66    | 59    | 91    | 88    | 30       |  |
| Wicomico         | 9    | 13                                 | 12   | 13   | 11   | 21   | 17   | 20    | 18    | 48    | 35    | 36    | 41    | 10       |  |
| Worcester        | 12   | 10                                 | 9    | 10   | 6    | 7    | 6    | 13    | 16    | 28    | 19    | 16    | 19    | 6        |  |

<sup>1</sup>Includes deaths that were the result of recent ingestion or exposure to alcohol or another type of drug, including heroin, cocaine, prescription opioids, benzodiazepines, and other prescribed and unprescribed drugs.

<sup>2</sup>Includes only deaths for which the manner of death was classified as accidental or undetermined.

#### Table 6. Number of Opioid-Related Intoxication Deaths<sup>1,2</sup> by Place of Occurrence, Maryland, 2007-2019 and YTD 2020 Through March.<sup>3</sup> Jurisdiction **Opioid Intoxication Deaths** 2020 YTD 1,089 1,856 **Maryland Total** 2,009 2,143 2,109 Allegany Anne Arundel **Baltimore City Baltimore County** Calvert Caroline Carroll Cecil Charles Dorchester Frederick Garrett Harford Howard Kent Montgomery **Prince George's Queen Anne's** Somerset St. Mary's Talbot Washington Wicomico Worcester

<sup>1</sup>Includes deaths that were the result of recent ingestion or exposure to prescription and illicit opioids.

<sup>2</sup>Includes only deaths for which the manner of death was classified as accidental or undetermined.

| The fact much be              |      |       |      | urisdiction Heroin Intoxication Deaths |      |      |      |      |      |              |       |       |      |          |  |  |  |
|-------------------------------|------|-------|------|--|------|------|------|------|------|--------------|-------|-------|------|----------|--|--|--|
| Jurisdiction                  | 2007 | 0.000 | 0000 | 0.010                                  | 0011 |      |      | 1    |      | and a second | 2015  | 0.010 | 0010 |          |  |  |  |
| 2013/04-5 V204 SK-2005 DC NR7 | 2007 | 2008  | 2009 | 2010                                   | 2011 | 2012 | 2013 | 2014 | 2015 | 2016         | 2017  | 2018  | 2019 | 2020 YTD |  |  |  |
| Maryland Total                | 399  | 289   | 360  | 238                                    | 247  | 392  | 464  | 578  | 748  | 1,212        | 1,078 | 830   | 726  | 142      |  |  |  |
| Allegany                      | 3    | 4     | 2    | 3                                      | 3    | 6    | 3    | 5    | 13   | 34           | 14    | 15    | 9    | 5        |  |  |  |
| Anne Arundel                  | 38   | 24    | 31   | 18                                     | 24   | 38   | 41   | 53   | 60   | 105          | 118   | 75    | 63   | 9        |  |  |  |
| Baltimore City                | 200  | 107   | 151  | 93                                     | 76   | 131  | 150  | 192  | 260  | 454          | 380   | 286   | 279  | 53       |  |  |  |
| <b>Baltimore County</b>       | 56   | 51    | 53   | 42                                     | 38   | 64   | 76   | 86   | 134  | 208          | 170   | 119   | 111  | 19       |  |  |  |
| Calvert                       | 5    | 3     | 7    | 1                                      | 5    | 6    | 2    | 13   | 15   | 17           | 17    | 8     | 10   | 0        |  |  |  |
| Caroline                      | 0    | 0     | 0    | 0                                      | 3    | 3    | 2    | 6    | 2    | 6            | 4     | 3     | 5    | 2        |  |  |  |
| Carroll                       | 9    | 5     | 7    | 3                                      | 2    | 13   | 14   | 16   | 22   | 25           | 28    | 34    | 18   | 0        |  |  |  |
| Cecil                         | 8    | 4     | 12   | 4                                      | 8    | 11   | 11   | 15   | 16   | 19           | 37    | 40    | 16   | 6        |  |  |  |
| Charles                       | 2    | 5     | 3    | 6                                      | 6    | 5    | 5    | 10   | 8    | 22           | 16    | 11    | 12   | 3        |  |  |  |
| Dorchester                    | 1    | 2     | 0    | 2                                      | 1    | 3    | 3    | 0    | 1    | 3            | 4     | 3     | 5    | 2        |  |  |  |
| Frederick                     | 8    | 4     | 9    | 6                                      | 11   | 10   | 21   | 26   | 26   | 46           | 35    | 23    | 23   | 3        |  |  |  |
| Garrett                       | 0    | 0     | 1    | 0                                      | 1    | 0    | 2    | 1    | 3    | 0            | 1     | 1     | 1    | 1        |  |  |  |
| Harford                       | 12   | 8     | 15   | 12                                     | 15   | 14   | 22   | 23   | 27   | 42           | 53    | 43    | 24   | 2        |  |  |  |
| Howard                        | 8    | 8     | 7    | 3                                      | 10   | 12   | 16   | 9    | 16   | 24           | 23    | 15    | 10   | 4        |  |  |  |
| Kent                          | 1    | 1     | 0    | 0                                      | 1    | 0    | 0    | 2    | 1.   | 1            | 1     | 0     | 3    | 1        |  |  |  |
| Montgomery                    | 17   | 14    | 16   | 12                                     | 11   | 22   | 28   | 33   | 37   | 48           | 52    | 34    | 39   | 8        |  |  |  |
| Prince George's               | 20   | 24    | 26   | 14                                     | 12   | 20   | 25   | 32   | 32   | 67           | 52    | 44    | 42   | 13       |  |  |  |
| Queen Anne's                  | 0    | 1     | 3    | 2                                      | 2    | 2    | 5    | 7    | 1    | 4            | 5     | 8     | 3    | 1        |  |  |  |
| Somerset                      | 2    | 1     | 1    | 0                                      | 1    | 2    | 1    | 1    | 3    | 3            | 2     | 5     | 1    | 0        |  |  |  |
| St. Mary's                    | 1    | 3     | 0    | 4                                      | 4    | 7    | 6    | 5    | 6    | 9            | 12    | 12    | 8    | 2        |  |  |  |
| Talbot                        | 1.   | 2     | 0    | 0                                      | 1    | 2    | 2    | 4    | 3    | 4            | 3     | 4     | 4    | 0        |  |  |  |
| Washington                    | 5    | 13    | 11   | 6                                      | 8    | 11   | 14   | 21   | 38   | 39           | 22    | 29    | 25   | 5        |  |  |  |
| Wicomico                      | 1.   | 3     | 3    | 5                                      | 3    | 9    | 11   | 12   | 13   | 21           | 20    | 12    | 9    | 3        |  |  |  |
| Worcester                     | 1    | 2     | 2    | 2                                      | 1    | 1    | 4    | 6    | 11   | 11           | 9     | 6     | 6    | 0        |  |  |  |

<sup>1</sup>Includes deaths that were the result of recent ingestion or exposure to heroin.

<sup>2</sup>Includes only deaths for which the manner of death was classified as accidental or undetermined.

| Jurisdiction     |      | Fentanyl Intoxication Deaths |      |      |      |      |      |      |      |       |       |       |       |          |  |
|------------------|------|------------------------------|------|------|------|------|------|------|------|-------|-------|-------|-------|----------|--|
|                  | 2007 | 2008                         | 2009 | 2010 | 2011 | 2012 | 2013 | 2014 | 2015 | 2016  | 2017  | 2018  | 2019  | 2020 YTD |  |
| Maryland Total   | 26   | 25                           | 27   | 39   | 26   | 29   | 58   | 186  | 340  | 1,119 | 1,594 | 1,888 | 1,930 | 523      |  |
| Allegany         | 3    | 0                            | 1    | 2    | 1    | 1    | 1    | 1    | 5    | 29    | 29    | 29    | 19    | 12       |  |
| Anne Arundel     | 3    | 5                            | 3    | 5    | 2    | 3    | 6    | 23   | 29   | 98    | 152   | 184   | 164   | 47       |  |
| Baltimore City   | 3    | 2                            | 4    | 4    | 2    | 4    | 12   | 72   | 120  | 419   | 573   | 758   | 812   | 203      |  |
| Baltimore County | 6    | 9                            | 9    | 6    | 4    | 5    | 11   | 36   | 65   | 182   | 244   | 308   | 285   | 74       |  |
| Calvert          | 0    | 1                            | 1    | 0    | 1    | 0    | 0    | 5    | 2    | 11    | 22    | 23    | 23    | 2        |  |
| Caroline         | 0    | 0                            | 0    | 1    | 4    | 0    | 0    | 0    | 1    | 3     | 7     | 6     | 9     | 3        |  |
| Carroll          | 0    | 2                            | 0    | 2    | 0    | 1    | 2    | 4    | 11   | 20    | 40    | 55    | 47    | 8        |  |
| Cecil            | 2    | 1                            | 0    | 2    | 2    | 0    | 0    | 1    | 7    | 9     | 44    | 52    | 49    | 19       |  |
| Charles          | 0    | 0                            | 0    | 0    | 1    | 1    | 3    | 1    | 4    | 17    | 26    | 14    | 24    | 3        |  |
| Dorchester       | 0    | 0                            | 0    | 2    | 0    | 0    | 2    | 0    | 1    | 3     | 7     | 4     | 9     | 6        |  |
| Frederick        | 0    | 0                            | 0    | 2    | 3    | 1    | 2    | 6    | 11   | 49    | 49    | 65    | 52    | 12       |  |
| Garrett          | 0    | 1                            | 0    | 0    | 1    | 0    | 0    | 0    | 2    | 0     | 2     | 2     | 5     | 2        |  |
| Harford          | 1    | 1                            | 0    | 3    | 2    | 1    | 1    | 2    | 16   | 46    | 73    | 76    | 62    | 17       |  |
| Howard           | 1    | 0                            | 0    | 0    | 0    | 2    | 3    | 5    | 7    | 27    | 36    | 34    | 28    | 8        |  |
| Kent             | 0    | 0                            | 0    | 0    | 0    | 0    | 0    | 1    | 0    | 3     | 3     | 2     | 10    | 1        |  |
| Montgomery       | 2    | 0                            | 1    | 1    | 0    | 2    | 0    | 8    | 17   | 43    | 72    | 40    | 76    | 24       |  |
| Prince George's  | 1    | 0                            | 2    | 2    | 0    | 1    | 6    | 7    | 15   | 58    | 103   | 75    | 91    | 37       |  |
| Queen Anne's     | 1    | 0                            | 0    | 0    | 0    | 0    | 1    | 1    | 0    | 4     | 5     | 16    | 10    | 1        |  |
| Somerset         | 1    | 1                            | 0    | 1    | 0    | 0    | 2    | 0    | 1    | 6     | 3     | 8     | 9     | 2        |  |
| St. Mary's       | 0    | 0                            | 1    | 1    | 1    | 0    | 1    | 3    | 3    | 4     | 26    | 23    | 27    | 3        |  |
| Talbot           | 1    | 1                            | 0    | 1    | 0    | 1    | 0    | 2    | 2    | 7     | 3     | 10    | 11    | 2        |  |
| Washington       | 0    | 0                            | 0    | 2    | 1    | 1    | 4    | 1    | 14   | 31    | 39    | 70    | 70    | 26       |  |
| Wicomico         | 1    | 1                            | 3    | 1    | 1    | 4    | 1    | 7    | 1    | 34    | 24    | 24    | 26    | 7        |  |
|                  |      |                              |      |      |      |      |      |      |      |       |       |       |       |          |  |

<sup>1</sup>Includes deaths that were the result of recent ingestion or exposure to prescription or illicit fentanyl.

<sup>2</sup>Includes only deaths for which the manner of death was classified as accidental or undetermined.

<sup>3</sup>2019, 2020 counts are preliminary.

Worcester

#### Table 9. Number of Prescription Opioid-Related Intoxication Deaths<sup>1,2</sup> by Place of Occurrence, Maryland, 2007-2019 and YTD 2020 Through March.<sup>3</sup>

|                  | -    |      |      |      |      |         |          |           |          |          |      |      |      |          |
|------------------|------|------|------|------|------|---------|----------|-----------|----------|----------|------|------|------|----------|
| Jurisdiction     |      |      |      |      |      | Prescri | ption Op | oioid Int | oxicatio | n Deaths |      |      |      |          |
|                  | 2007 | 2008 | 2009 | 2010 | 2011 | 2012    | 2013     | 2014      | 2015     | 2016     | 2017 | 2018 | 2019 | 2020 YTD |
| Maryland Total   | 302  | 280  | 251  | 311  | 342  | 311     | 316      | 330       | 351      | 418      | 413  | 379  | 369  | 95       |
| Allegany         | 9    | 5    | 6    | 8    | 5    | 5       | 8        | 6         | 6        | 15       | 9    | 5    | 5    | 2        |
| Anne Arundel     | 22   | 36   | 20   | 31   | 33   | 33      | 28       | 32        | 27       | 48       | 43   | 36   | 27   | 13       |
| Baltimore City   | 95   | 60   | 63   | 61   | 82   | 74      | 86       | 84        | 105      | 113      | 123  | 128  | 134  | 24       |
| Baltimore County | 48   | 51   | 37   | 60   | 68   | 47      | 54       | 59        | 62       | 67       | 87   | 71   | 60   | 17       |
| Calvert          | 8    | 3    | 4    | 3    | 7    | 6       | 3        | 7         | 6        | 11       | 5    | 6    | 5    | 2        |
| Caroline         | 0    | 2    | 1    | 2    | 5    | 1       | 0        | 1         | 0        | 4        | 1,   | 1    | 3    | 1        |
| Carroll          | 4    | 11   | 10   | 9    | 5    | 17      | 12       | 15        | 14       | 15       | 13   | 16   | 13   | 1        |
| Cecil            | 19   | 6    | 10   | 20   | 20   | 18      | 12       | 12        | 10       | 8        | 8    | 5    | 6    | 3        |
| Charles          | 6    | 6    | 7    | 4    | 5    | 7       | 5        | 9         | 8        | 10       | 11   | 8    | 7    | 3        |
| Dorchester       | 2    | 1    | 1    | 4    | 1    | 3       | 3        | 0         | 0        | 2        | 2    | 2    | 3    | 0        |
| Frederick        | 6    | 4    | 9    | 6    | 21   | 16      | 14       | 9         | 12       | 18       | 17   | 9    | 10   | 2        |
| Garrett          | 0    | 2    | 2    | 1    | 1    | 0       | 2        | 2         | 1        | 0        | 1    | 1    | 1    | 0        |
| Harford          | 15   | 25   | 14   | 30   | 15   | 20      | 14       | 20        | 16       | 16       | 19   | 19   | 15   | 3        |
| Howard           | 6    | 6    | 4    | 6    | 9    | 5       | 13       | 7         | 9        | 6        | 13   | 2    | 9    | 4        |
| Kent             | 2    | 3    | 2    | 3    | 1    | 0       | 4        | 2         | 2        | 0        | 2    | 0    | 0    | 0        |
| Montgomery       | 20   | 17   | 19   | 14   | 20   | 18      | 16       | 19        | 23       | 26       | 19   | 16   | 15   | 4        |
| Prince George's  | 8    | 12   | 13   | 17   | 15   | 11      | 14       | 16        | 13       | 16       | 14   | 11   | 13   | 5        |
| Queen Anne's     | 4    | 1    | 1    | 2    | 2    | 0       | 3        | 3         | 3        | 2        | 2    | 4    | 0    | 0        |
| Somerset         | 4    | 3    | 1    | 1    | 3    | 2       | 2        | 1         | 1        | 0        | 1    | 2    | 2    | 1        |
| St. Mary's       | 3    | 7    | 7    | 9    | 3    | 5       | 4        | 3         | 5        | 4        | 10   | 8    | 11   | 2        |
| Talbot           | 2    | 1    | 2    | 2    | 0    | 1       | 4        | 0         | 2        | 3        | 4    | 2    | 5    | 1        |
| Washington       | 7    | 10   | 4    | 7    | 11   | 9       | 11       | 16        | 20       | 23       | 8    | 19   | 17   | 6        |
| Wicomico         | 5    | 4    | 8    | 7    | 7    | 9       | 4        | 3         | 5        | 7        | 0    | 5    | 5    | 1        |
| Worcester        | 7    | 4    | 6    | 4    | 3    | 4       | 0        | 4         | 1        | 4        | 1    | 3    | 3    | 0        |

<sup>1</sup>Includes deaths that were the result of recent ingestion or exposure to prescription opioids.

<sup>2</sup>Includes only deaths for which the manner of death was classified as accidental or undetermined.

#### Table 10. Number of Cocaine-Related Intoxication Deaths<sup>1,2</sup> by Place of Occurrence, Maryland, 2007-2019 and YTD 2020 Through March.<sup>3</sup>

| Jurisdiction     |      | Cocaine Intoxication Deaths |      |      |      |      |      |      |      |      |      |      |      |          |
|------------------|------|-----------------------------|------|------|------|------|------|------|------|------|------|------|------|----------|
|                  | 2007 | 2008                        | 2009 | 2010 | 2011 | 2012 | 2013 | 2014 | 2015 | 2016 | 2017 | 2018 | 2019 | 2020 YTD |
| Maryland Total   | 248  | 157                         | 162  | 135  | 148  | 153  | 154  | 198  | 221  | 464  | 691  | 891  | 869  | 230      |
| Allegany         | 2    | 1                           | 1    | 1    | 0    | 2    | 2    | 2    | 5    | 9    | 13   | 12   | 6    | 3        |
| Anne Arundel     | 26   | 18                          | 15   | 13   | 18   | 13   | 12   | 19   | 19   | 31   | 66   | 91   | 72   | 25       |
| Baltimore City   | 106  | 57                          | 72   | 45   | 48   | 59   | 47   | 82   | 93   | 202  | 285  | 388  | 380  | 89       |
| Baltimore County | 30   | 25                          | 25   | 23   | 19   | 17   | 27   | 28   | 38   | 80   | 123  | 132  | 138  | 37       |
| Calvert          | 1    | 2                           | 1    | 3    | 2    | 3    | 0    | 2    | 0    | 2    | 3    | 3    | 9    | 2        |
| Caroline         | 0    | 0                           | 1    | 0    | 1    | 1    | 0    | 1    | 0    | 5    | 2    | 1    | 2    | 0        |
| Carroll          | 2    | 2                           | 3    | 6    | 3    | 7    | 7    | 2    | 6    | 8    | 14   | 23   | 24   | 3        |
| Cecil            | 5    | 3                           | 4    | 3    | 7    | 2    | 5    | 4    | 3    | 3    | 15   | 14   | 12   | 4        |
| Charles          | 3    | 3                           | 2    | 2    | 1    | 1    | 0    | 0    | 2    | 4    | 10   | 13   | 12   | 5        |
| Dorchester       | 1    | 1                           | 0    | 1    | 1    | 1    | 1    | 0    | 0    | 1    | 7    | 2    | 5    | 3        |
| Frederick        | 4    | 2                           | 3    | 3    | 7    | 2    | 5    | 8    | 4    | 9    | 19   | 24   | 18   | 6        |
| Garrett          | 0    | 0                           | 0    | 1    | 0    | 0    | 0    | 0    | 1    | 0    | 1    | 0    | 3    | 1        |
| Harford          | 8    | 5                           | 5    | 5    | 4    | 5    | 4    | 4    | 5    | 20   | 18   | 40   | 24   | 6        |
| Howard           | 6    | 1                           | 4    | 1    | 5    | 7    | 5    | 3    | 6    | 7    | 16   | 19   | 9    | 4        |
| Kent             | 1    | 2                           | 0    | 1    | 0    | 0    | 0    | 1    | 1    | 0    | 1    | 1    | 4    | 0        |
| Montgomery       | 20   | 12                          | 7    | 4    | 12   | 12   | 13   | 10   | 5    | 11   | 17   | 18   | 29   | 7        |
| Prince George's  | 15   | 14                          | 11   | 12   | 12   | 10   | 12   | 19   | 11   | 33   | 45   | 31   | 45   | 13       |
| Queen Anne's     | 3    | 0                           | 2    | 0    | 1    | 0    | 0    | 0    | 0    | 1    | 2    | 5    | 6    | 1        |
| Somerset         | 1    | 0                           | 1    | 1    | 0    | 0    | 0    | 0    | 0    | 4    | 2    | 6    | 2    | 2        |
| St. Mary's       | 1,   | 1                           | 1    | 2    | 0    | 2    | 1    | 1    | 4    | 2    | 6    | 17   | 18   | 1        |
| Talbot           | 4    | 0                           | 1    | 0    | 0    | 0    | 3    | 0    | 1    | 2    | 2    | 3    | 6    | 2        |
| Washington       | 3    | 1                           | 0    | 3    | 3    | 5    | 6    | 6    | 10   | 9    | 10   | 31   | 24   | 9        |
| Wicomico         | 2    | 5                           | 2    | 3    | 3    | 4    | 3    | 4    | 7    | 13   | 7    | 13   | 21   | 5        |
| Worcester        | 4    | 2                           | 1    | 2    | 1    | 0    | 1    | 2    | 0    | 8    | 7    | 4    | 0    | 2        |

<sup>1</sup>Includes deaths that were the result of recent ingestion or exposure to cocaine.

<sup>2</sup>Includes only deaths for which the manner of death was classified as accidental or undetermined.

| Jurisdiction     |      |      |      |      |      | Α    | lcohol I | ntoxicati | on Deat | hs   |      |      |      |          |
|------------------|------|------|------|------|------|------|----------|-----------|---------|------|------|------|------|----------|
|                  | 2007 | 2008 | 2009 | 2010 | 2011 | 2012 | 2013     | 2014      | 2015    | 2016 | 2017 | 2018 | 2019 | 2020 YTD |
| Maryland Total   | 189  | 176  | 163  | 161  | 161  | 195  | 239      | 270       | 310     | 582  | 517  | 472  | 423  | 136      |
| Allegany         | 5    | 0    | 3    | 4    | 2    | 4    | 2        | 3         | 6       | 14   | 4    | 7    | 3    | 2        |
| Anne Arundel     | 12   | 12   | 9    | 10   | 21   | 15   | 22       | 18        | 27      | 56   | 37   | 44   | 34   | 14       |
| Baltimore City   | 56   | 41   | 54   | 39   | 44   | 71   | 86       | 86        | 114     | 222  | 198  | 187  | 165  | 43       |
| Baltimore County | 38   | 23   | 22   | 29   | 22   | 24   | 32       | 39        | 52      | 81   | 71   | 80   | 53   | 17       |
| Calvert          | 3    | 3    | 4    | 0    | 2    | 2    | 1        | 4         | 3       | 7    | 4    | 9    | 5    | 2        |
| Caroline         | 1    | 0    | 1    | 0    | 1    | 0    | 1        | 2         | 0       | 5    | 4    | 1    | 2    | 0        |
| Carroll          | 3    | 4    | 5    | 4    | 4    | 4    | 4        | 9         | 6       | 12   | 9    | 10   | 6    | 0        |
| Cecil            | 5    | 4    | 7    | 6    | 3    | 6    | 9        | 5         | 8       | 8    | 12   | 10   | 5    | 3        |
| Charles          | 5    | 5    | 1    | 4    | 3    | 2    | 4        | 5         | 4       | 12   | 9    | 3    | 10   | 4        |
| Dorchester       | 2    | 0    | 0    | 1    | 0    | 1    | 0        | 0         | 1       | 1    | 2    | 1    | 5    | 1        |
| Frederick        | 5    | 7    | 8    | 5    | 9    | 5    | 11       | 12        | 13      | 15   | 11   | 11   | 12   | 2        |
| Garrett          | 1    | 2    | 1    | 1    | 1    | 0    | 2        | 1         | 1       | 1    | 2    | 1    | 2    | 1        |
| Harford          | 3    | 9    | 5    | 9    | 4    | 6    | 4        | 8         | 11      | 18   | 12   | 13   | 11   | 3        |
| Howard           | 2    | 7    | 5    | 3    | 4    | 6    | 6        | 6         | 5       | 14   | 7    | 5    | 4    | 2        |
| Kent             | 0    | 0    | 0    | 1    | 0    | 0    | 1        | 1         | 0       | 1    | 1    | 0    | 1    | 0        |
| Montgomery       | 17   | 15   | 9    | 10   | 16   | 15   | 13       | 18        | 15      | 22   | 35   | 19   | 19   | 13       |
| Prince George's  | 21   | 19   | 14   | 17   | 12   | 23   | 22       | 18        | 17      | 45   | 51   | 32   | 39   | 15       |
| Queen Anne's     | 1    | 2    | 0    | 1    | 3    | 0    | 1        | 7         | 0       | 2    | 4    | 3    | 1    | 1        |
| Somerset         | 0    | 0    | 1    | 0    | 1    | 1    | 1        | 2         | 2       | 3    | 1    | 0    | 1    | 1        |
| St. Mary's       | 2    | 1    | 3    | 2    | 2    | 3    | 2        | 3         | 4       | 3    | 11   | 5    | 3    | 0        |
| Talbot           | 0    | 3    | 0    | 0    | 0    | 2    | 2        | 0         | 0       | 0    | 5    | 4    | 5    | 1        |
| Washington       | 3    | 10   | 4    | 5    | 4    | 3    | 6        | 11        | 10      | 17   | 14   | 15   | 20   | 6        |
| Wicomico         | 1    | 6    | 3    | 4    | 2    | 2    | 6        | 7         | 3       | 12   | 9    | 8    | 12   | 2        |
| Worcester        | 3    | 3    | 4    | 6    | 1    | 0    | 1        | 5         | 8       | 11   | 4    | 4    | 5    | 3        |

Table 11. Number of Alcohol-Related Intoxication Deaths<sup>1,2</sup> by Place of Occurrence, Maryland, 2007-2019 and YTD 2020 Through March.<sup>3</sup>

<sup>1</sup>Includes deaths that were the result of recent ingestion or exposure to alcohol.

<sup>2</sup>Includes only deaths for which the manner of death was classified as accidental or undetermined.